

Client Protection Fund 2022 Annual Report

Table of Contents

I.	Introduction	3
II.	Board of Trustees	
III.	Eligible Claims	4
IV.	Claims Filed in 2022	
V.	Claims Paid in 2022	4
VI.	Claims Denied in 2022	7
VII.	Forecasting	7
VIII.	Historical Claims Data 2013-2022	9
IX.	Types of Dishonest Conduct	
Χ.	Revenue Received by the Fund	11
XI.	Investments	12
XII.	Fund Administration	
XIII.	Financial Controls	14
XIV.	Public Awareness	14
XV.	Comments from Claimants	14

Appendix

A. Consolidated Financial Statements, Year Ended December 31, 2022 State Bar of Arizona and the Client Protection Fund of the State Bar of Arizona (See Appendix pages 34-36 for Fund-specific information.)



I. <u>Introduction</u>

The Supreme Court of Arizona, by its Rule 32(d)(8), requires the State Bar of Arizona to create and maintain the Client Protection Fund ("Fund") as an entity separate from the State Bar. A resolution authorizing the establishment of the Fund was submitted by the State Bar Board of Governors ("Board") to the State Bar membership and approved on April 9, 1960. The Fund was created by a Declaration of Trust dated January 7, 1961, which is amended and restated by the Board as needed.

"The purpose of the Fund is to promote public confidence in the administration of justice and the integrity of the legal profession by reimbursing losses caused by the dishonest conduct of lawyers admitted and licensed or otherwise allowed to practice in Arizona, occurring in the course of the client-lawyer or fiduciary relationship between the lawyer and the claimant." *Declaration of Trust*.

Each year the Fund presents its Annual Report to the Supreme Court of Arizona. The period covered by this report is January 1, 2022 through December 31, 2022. The report summarized the Fund's claim and financial activity for the year and provides other general information about the Fund. Members of the Board are provided with a copy, and the report will be posted on the State Bar's website so that Bar members can monitor the Fund's activities and operations. More specific information that what is in this report may be obtained only with the consent of the Supreme Court.

II. Board of Trustees

A five-person Board of Trustees ("Trustees"), appointed by the Board, administers the Fund. Each lawyer Trustee must be an active member of the State Bar in good standing for at least ten years. The Board, in its discretion, may appoint one non-lawyer Trustee. Trustees serve five-year terns, with no more than two consecutive terms. The Trustees typically hold quarterly meetings to review claims and are not compensated for their service. The Board of Trustees for 2022 included:

Trustee	Appointed	Reappointed	Term End
Robert E. Schmitt, Chair (Prescott)	07/01/12	07/01/17	06/30/22
Matthew A. Gerst, Public Trustee (Scottsdale)	07/01/15	07/01/20	06/30/25
Sandra L. Etherton, Sec/Treasurer (Scottsdale)	07/01/18		05/19/2023
Gregg Woodnick, Trustee (Phoenix)	07/01/19		06/30/24
Joshua L.J. Estavillo, Trustee (Tucson)	07/01/21		06/30/26
Clifford L. Hill, Trustee (Prescott)	07/01/22		06/30/27

III. Eligible Claims

The Trustees only consider claims alleging a loss of money or property due to the dishonest conduct of a lawyer acting as a lawyer or fiduciary to the clamant. The Trustees cannot approve a claim for payment until one of the "triggering" events listed in Rule 3(C) of the Declaration of Trust has occurred. Rule 3(C) requires that the lawyer must be:

- 1. Suspended for a term of longer than six months;
- 2. Placed on interim suspension;
- 3. Disbarred;
- 4. Deceased;
- 5. Transferred to disability inactive status; or,
- 6. Convicted of a felony related to the circumstances of the claim

Claims that are eligible by reason of one of the "triggering events" listed above may not be paid prior to the expiration of six months following the event. The Declaration of Trust includes claim caps and a limitations period. The Fund may not award more than \$100,000 to any one claimant and not more than \$250,000 total in claims against any one lawyer. Claims must be filed within five (5) years from the time the claimant knew or should have known of the dishonest conduct. This limitation period can be waived by the Trustees.

IV. Claims Filed in 2022

One hundred ten (110) claims were received in 2022. Not all of the claims received during 2022 were eligible for payment in 2022.

V. Claims Paid in 2022

Sixty-three (63) claims were approved and paid during 2022—forty-five (45) received in 2021 and eighteen (18) received in 2022. The remaining 16 claims approved in 2022 will be paid in 2023. Claims filed against the following lawyers were paid in 2022:

CLAIMS FILED IN 2021—PAID IN 2022						
Lawyer State Bar No. of Amount Amount Status Claims Sought Paid						
Sarreshteh, Katie M.	Disbarred	2	\$ 5,732.97	\$ 5,732.97		
Salvador, Anthony G.	Disbarred	1	13,500.00	9,922.42		
Adams, Jeffrey R.	Deceased	3	12,500.00	8,500.00		
Sorenson, Cole D.	Disbarred	1	175,000.00	74,750.00		
Mattern, Paul J.	Deceased	1	6,720.00	6,720.00		

CLAIMS FILED IN 2021—PAID IN 2022					
Lawyer	State Bar Status	No. of Claims	Amount Sought	Amount Paid	
Duncan, Darrell J.	Suspended	2	10,833.00	10,100.00	
Bennett, Jared W.	Disbarred	2	4,765.00	4,765.00	
Forrester, Scott M.	Disbarred	5	16,150.00	15,050.00	
Burkhart, Michael A.	Disbarred	4	9,000.00	7,750.00	
Arboleda, Carlos M.	Deceased	1	2,000.00	2,000.00	
Wilson, Wendell G.	Deceased	1	3,000.00	3,000.00	
Wilson, Thomas H.	Suspended	1	5,500.00	5,500.00	
Gottesman, Michael H.	Deceased	1	5,000.00	5,000.00	
Beauchamp, Melanie E.	Suspended	1	49,716.96	49,716.96	
Creaven, Martin A.	Deceased	1	2,500.00	2,500.00	
Pew, Lawrence D.	Disbarred	3	6,545.00	6,545.00	
Baker, Michael S.	Deceased	7	47,000.00	42,075.00	
Clark, Greg	Disbarred	2	16,000.00	15,000.00	
Torok, Gregory T.	Suspended	2	9,800.00	9,080.00	
Crane, Paul M.	Suspended	1	4,200.00	4,200.00	
Monfared, Alexander	Suspended	1	3,000.00	3,000.00	
Mendoza, Joseph N.	Disbarred	1	3,606.00	3,000.00	
Barr, Christopher L.	Suspended	1	1,100.00	1,100.00	
TOTALS		45	\$ 413,168.93	\$ 295,007.35	

CLAIMS FILED IN 2022—PAID IN 2022					
Lawyer	State Bar Status	No. of Claims	Amount Sought	Amount Paid	
Baker, Michael S.	Deceased	5	27,000.00	21,800.00	
Pew Lawrence D.	Disbarred	2	3,218.00	2,822.00	
Monfared, Alexander	Suspended	1	1,254.00	1,254.00	
Clark, Greg	Disbarred	1	10,920.00	10,920.00	
Adams, Jeffrey R.	Deceased	1	3,500.00	4,353.84	
Nelson, Shawn E.	Disbarred	1	\$ 745.00	\$ 725.00	

CLAIMS FILED IN 2022—PAID IN 2022					
Lawyer	State Bar Status	No. of Claims	Amount Sought	Amount Paid	
Torok, Gregory T.	Suspended	1	2,475.38	2,475.38	
Barr, Christopher L.	Suspended	4	57,511.48	20,518.23	
Mendoza, Joseph N.	Disbarred	1	2,000.00	2,000.00	
O'Connor, Dean W.	Disbarred	1	800.00	500.00	
TOTALS		18*	\$ 109,423.86	\$ 67,368.45	

^{*} The remaining 16 claims approved in 2022 are discussed in the paragraph below.

TOTAL CLAIMS FILED 2021-2022 PAID IN 2022				
Year	Claims Paid	Total Sought	Total Paid	
2021	45	\$ 413,168.93	\$ 295,007.35	
2022	18*	109,423.86	67,368.45	
TOTALS	63	\$522,592.79	\$362,375.80	

^{*} As noted below, 16 additional 2022 approved claims will be paid in 2023.

In March 2022, the Fund began receiving claims filed against the two partners of the Nolan Law Firm, Todd E. Nolan and Cari M. Nolan. Fifty-eight (58) claims were filed against the Nolans in 2022 and 2023. The first batch of sixteen (16) claims was considered by the Trustees at the November 2022 meeting, with the remaining claims to be considered in 2023. As the claims received were seeking greater than \$800,000 in total, and because the Nolans were both partners in the firm, the Trustees considered all Nolan claims together with a \$500,000 cap so that the Fund could potentially help more claimants. The approved amounts were pro-rated in order to keep the total below the \$500,000 maximum payout. Sixteen (16) of the Nolan claims were approved in 2022, with the remainder to be considered in 2023. All Nolan claim payments will be made in 2023.

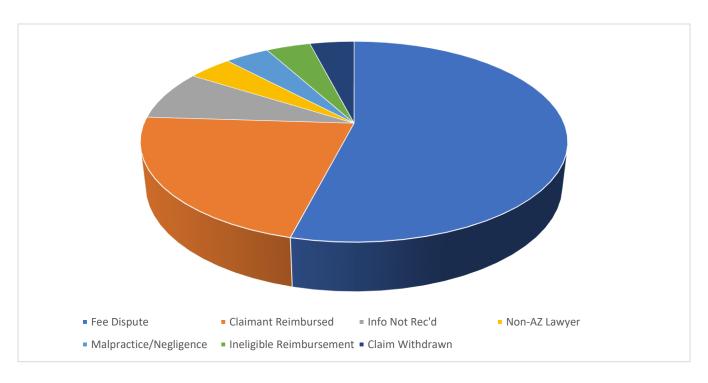
NOLAN CLAIMS FILED IN 2022-23 (TO BE PAID IN 2023)					
Lawyer	State Bar Status	No. of Claims Rec'd	Amount Sought	Amount Approved	Amt. to be Paid in 2023
Nolan, Todd E.	Deceased	2022: 27 2023: 4 = 31	\$ 339,134.61	\$ 221,160.02	\$ 204,980.18
Nolan, Cari M.	Disability Inactive	2022: 23 2023: 4 = 27	463,999.26	304,136.42	292,334.42
TOTALS		58	\$ 803,133.87	\$ 525,296.44	\$497,314.60

VI. Claims Denied in 2022

The Trustees denied twenty-eight (28) claims in 2022, sixteen (16) more denials than in 2021. The Trustees denied claims for the following reasons:

- The claim was withdrawn, or the claimant was reimbursed by the lawyer or other entity.
- The claim did not demonstrate dishonesty but was a dispute over fees charged.
- The claim was based upon lawyer malpractice, negligence, and/or incompetence.
- The lawyer was not admitted or licensed to practice law in Arizona.
- Necessary information requested from the claimant was not received.
- Ineligible reimbursement was requested by the claimant.

REASONS FOR DENIAL OF CLAIMS IN 2022



VII. Forecasting

Seventy-six (76) claims filed in 2022 remained pending at the end of 2022. Seventy-five (75) of those claims were completed by June 30, 2023, which is within the standard average processing time of six months. There have been seventeen (17) claims filed during the first six months of 2023, seeking a total of \$523,928 from the Fund. There were three (3) claims pending consideration as of June 30, 2023—one (1) received in 2022 and two (2) received in 2023.

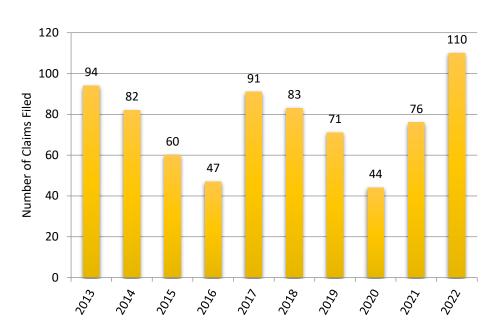
Year	Beginning Fund Balance	Claims Filed	Total Amount Sought	Claims Paid by Year Filed	Total Amount Paid	Claims Denied	Total Claims Resolved	Year End Fund Balance*	Claims Pending Year End	Claims Resolved Following Year
				2019: 1						
2021	\$2,463,044	76	\$1,257,088	2020: 25 2021: 10	\$197,568	12	88	\$2,595,880	57	57
				Total: 36						
				2021: 45						
2022	\$2,595,880	110	1,193,060	2022: 18	362,376	28	91	2,251,694	76	76
				Total: 63						
2023**	2,251,694	17	523,928	2023: 17	83,397	10	27	N/A	N/A	N/A
2025	2,231,034	1/	323,920	Total: 17	05,537	10	۷,	IN/ A	11/71	11/7
Note: The	Note: The Nolan claims approved in 2022 and 2023 will be paid after July 1, 2023									

^{*}Year end Fund balance does not only reflect claims paid. Other factors affecting the final balance include, but are not limited to: dues assessments, interest in investments, staff and operating expenses, and lawyer restitution to the Fund.

^{**}As of June 30, 2023

VIII. Historical Claims Data

CLAIMS FILED BY YEAR 2013-2022



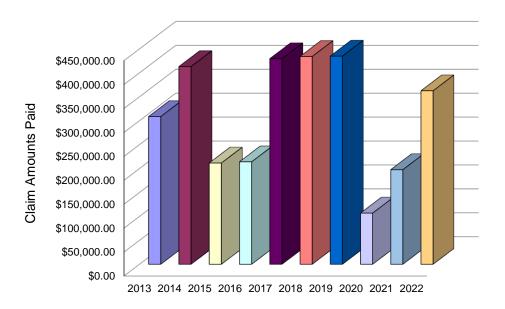
Five-Year Snapshot by Calendar Year

Year	Claims Filed	Claims Paid	Claims Denied	Total Amount Sought for all Claims Filed	Amount Paid by the Fund*
2018	83	62	42	\$2,244,393	\$547,907
2019	71	54	44	\$4,281,678	\$346,293
2020	44	18	15	\$6,391,901	\$106,793
2021	76	36	12	\$1,256,125	\$197,568
2022	110	63**	28	\$1,193,060	\$362,376

^{*}Total amount paid out by the Fund for all claims that were filed in a specific calendar year, regardless of when the claim was actually paid. Not all claims are resolved during the calendar year in which the claim was received. The aggregate of approved and denied claims, as well as the number of claims paid, do not always equal the claims filed in a given year.

^{**}Sixteen (16) additional claims approved in 2022 will be paid in 2023.

AMOUNTS PAID 2013-2022



For the last ten (10) years, the annual average for claims paid was \$311,219.

IX. Types of Dishonest Conduct

The Declaration of Trust authorizes the Trustees to consider claims arising out of a lawyer's "dishonest conduct," defined in Rule 3(D) as:

- 1. Wrongful acts committed by a lawyer in the nature of theft or embezzlement of money or the wrongful taking or conversion of money, property, or other things of value; or,
- 2. Failure to refund unearned fees received in advance as required by Rule 1.16(d) of the *Arizona Rules of Professional Conduct* (which states, "[u]pon termination of representation, a lawyer shall take steps to the extent reasonable practicable to protect a client's interests, such as ... surrendering documents and property to which the client is entitled and refunding any advance payment of a fee that has not been earned"); or,
- 3. A lawyer's act of intentional dishonesty or deceit that proximately leads to the loss of money or property.

Examples of the types of dishonest conduct forming the basis for claims paid in 2020 include:

A. Retention of Unearned Fees

A number of claims were paid based upon the respondent lawyers keeping unearned fees. When a lawyer receives fees for work that is never performed, and fails to return the unearned fees, the Trustees may consider that conduct "dishonest." The Trustees do not resolve fee disputes,

but they can pay claims where virtually no work of value was performed, such that the failure to return the unearned portion of the fee amounted to conversion or theft. These are some of the most difficult claims for the Trustees because they involve an assessment of the value of work performed by a lawyer.

B. Misappropriation of Clients' Money

Some claims arose from lawyers misappropriating either settlement proceeds or other funds entrusted to them. Arizona currently does not have a third-party payee notification statute that would require entities, such as insurance carriers, to notify clients when the carrier issues a check to a lawyer. Hence, a claimant may not be aware of the misappropriation until after the lawyer cashed the check and the one-year statute of limitations to bring a forged-endorsement action against the paying financial institution has expired.

X. Revenue Received by the Fund

As of December 31, 2022, the Fund had a balance of \$2,251,694 in total net assets. Payments into the Fund include: (1) the annual member assessment; (2) interest and dividend income on investments; and (3) restitution to the Fund. Revenues from these sources totaled \$505,445 in 2022.

A. Annual Lawyer Assessment

The Fund receives a \$20 annual assessment from each active bar member. This is not part of a member's bar dues, but a separate assessment established by the Board with the consent of the Arizona Supreme Court, pursuant to Rule 32(c)(7) and (8). The total assessments received by the Fund in recent years were:

Year	Annual Revenue from Assessment
2018	434,115
2019	434,866
2020	435,390
2021	441,800
2022	446,100

B. Interest and Dividends from Investments

In 2022, the Fund earned \$47,154 in interest and dividend income from its investments, an increase from 2021. For the last ten years, interest income has averaged \$16,566 per year. See the history of the Fund's interest income below:

Year	Interest Income
2013	\$4,475
2014	\$3,775
2015	\$8,937
2016	\$9,368
2017	\$11,898
2018	\$21,169
2019	\$32,958
2020	\$19,638
2021	\$6,286
2022	\$47,154

Fund investments are made in compliance with the Board's investment policies.

C. Restitution to the Fund

In 2022, the Fund received a total of \$12,191 in restitution from lawyers against whom claims had been paid. A lawyer whose conduct has resulted in a paid claim may not seek reinstatement to active status until the lawyer has reimbursed the Fund for any claims paid.

XI. <u>Investments</u>

Beginning in 2005, the Fund invested in the Certificate of Deposit Account Registry ("CDARS"). The CDARS program allows the Fund to purchase certificates of deposit, each within the applicable federal insurance limit, from participating U.S. banks. CDARS are beneficial because they: (1) are FDIC insured up to \$20,000,000; (2) offer varying maturities and fixed rates; (3) allow the Fund to deal with only one bank and receive a single monthly statement and IRS Form 1099; and (4) pay "jumbo" rates with FDIC coverage. The Fund ladders all of its investments in the CDARS program. The benefits of laddering are that market risk is reduced, there is a more stable rate of return, and the interest rates are higher.

Effective 2022, the Trustees made the decision to utilize Vanguard Institutional Advisory Services to manage its investments. As of December 31, 2022, the Fund's investments have a fair value of \$2,163,036. The table below outlines the Fund's investment portfolio as of December 31, 2022:

Investments	Fair Value
Equity Mutual Funds	\$1,283,147.85
Fixed Income Mutual Funds	879,887.71
TOTAL	\$2,163,035.56

XII. Fund Administration

A. Administration

Karen Oschmann, Client Protection Fund Administrator ("Administrator") provided support to the Trustees regarding the administration of the Fund in 2022. Caitlin Kelly, Legal Services Program Coordinator, provided additional administrative support to the Administrator. Additionally, the Chief Financial Officer of the State Bar, Kathy Gerhart, and the State Bar's Controller, Jessica Iennarella, provided accounting support to the Fund in 2022.

The Fund's Administrator reviews claims, investigates the claimant allegations, corresponds with claimants and lawyers, prepares claim summaries and recommendations, and forwards copies of this information to the Trustees for review at quarterly meetings. The Administrator is also responsible for taking minutes of the meetings, compiling statistical data and other information, and preparing the Fund's annual report for the Trustees' approval.

Each year, the Administrator and/or the Trustees may attend one or both the American Bar Association National Forum on Client Protection and the National Client Protection Organization Workshop. At these conferences, Fund Administrators and Trustees from the United States and Canada meet to discuss issues common to all Funds and learn about emerging trends in the arena of client protection.

Questions regarding the Fund should be addressed to the Fund Administrator, Karen Oschmann, at 602-340-7286 or karen.oschmann@staff.azbar.org.

B. Expenses

The Fund incurred \$138,825 in operating expenses in 2022, including, but not limited to, the apportioned salaries for the General Counsel and Fund Administrator, and Trustee travel to quarterly meetings. Investigators are utilized at the discretion of the Trustees to investigate claim information. The Trustees are volunteers and are not compensated for their service. The chart below demonstrates the Fund's 2022 financial overview:

2022 FINANCIAL OVERVIEW									
Net assets as of 12/31/21	\$2,595,880								
Revenue received in 2022	\$505,445								
Claims paid in 2022	\$362,376								
Operation expenses paid in 2022	\$138,825								
Realized and Unrealized losses, net of investment expenses	\$348,430								
Net assets as of 12/31/22	\$2,251,694								

XIII. Financial Controls

The Fund maintains a commercial crime insurance policy of \$1,000,000. The Fund also has other financial controls in place, including requiring two Trustee signatures on all checks and an annual audit by an independent auditor.

XIV. Public Awareness

The Trustees have undertaken a variety of activities to create greater public and member awareness of the Fund:

- Information about the Fund in included in State Bar Convention materials.
- The State Bar website provides easy access to information about the Fund.
- Advertisements for the Fund are periodically placed in issues of Arizona Attorney magazine.

XV. Comments from Claimants

- "Thank you to you and the entire State Bar for your intervention in resolving all matters. Your diligence is much appreciated.."
- "Thank you and to the trustees for helping us to receive funds. Much appreciated."
- "Thank you so much for your assistance, guidance and communication during this process. I really appreciate it!"

CONSOLIDATED FINANCIAL STATEMENTS AND SUPPLEMENTARY INFORMATION

Year Ended December 31, 2022

Year Ended December 31, 2022

CONTENTS

	<u>Pages</u>
INDEPENDENT AUDITORS' REPORT	1 - 2
CONSOLIDATED FINANCIAL STATEMENTS	
Consolidated Statement of Financial Position	3
Consolidated Statement of Activities and Change in Net Assets	4
Consolidated Statement of Functional Expenses	5
Consolidated Statement of Cash Flows	6
Notes to Consolidated Financial Statements	7 - 17
SUPPLEMENTARY INFORMATION	
Consolidating Statement of Financial Position	18
Consolidating Statement of Activities and Change in Net Assets	19



INDEPENDENT AUDITORS' REPORT

The Board of Governors and Trustees

STATE BAR OF ARIZONA AND THE CLIENT PROTECTION FUND OF THE STATE BAR OF ARIZONA

Opinion

We have audited the consolidated financial statements of **State Bar of Arizona and the Client Protection Fund of the State Bar of Arizona** (collectively referred to as "the Organization"), which comprise the consolidated statement of financial position as of December 31, 2022, and the related consolidated statements of activities and change in net assets, functional expenses and cash flows for the year then ended, and the related notes to the consolidated financial statements.

In our opinion, the accompanying financial statements present fairly, in all material respects, the consolidated financial position of the Organization as of December 31, 2022, and the changes in their net assets and their cash flows for the year then ended in accordance with accounting principles generally accepted in the United States of America.

Basis for Opinion

We conducted our audit in accordance with auditing standards generally accepted in the United States of America ("GAAS"). Our responsibilities under those standards are further described in the Auditors' Responsibilities for the Audit of the Consolidated Financial Statements section of our report. We are required to be independent of the Organization and to meet our other ethical responsibilities, in accordance with the relevant ethical requirements relating to our audit. We believe that the audit evidence we have obtained is sufficient and appropriate to provide a basis for our audit opinion.

Responsibilities of Management for the Consolidated Financial Statements

Management is responsible for the preparation and fair presentation of the consolidated financial statements in accordance with accounting principles generally accepted in the United States of America and for the design, implementation, and maintenance of internal control relevant to the preparation and fair presentation of financial statements that are free from material misstatement, whether due to fraud or error.

In preparing the consolidated financial statements, management is required to evaluate whether there are conditions or events, considered in the aggregate, that raise substantial doubt about the Organization's ability to continue as a going concern for one year after the date that the consolidated financial statements are available to be issued.





Auditors' Responsibilities for the Audit of the Consolidated Financial Statements

Our objectives are to obtain reasonable assurance about whether the consolidated financial statements as a whole are free from material misstatement, whether due to fraud or error, and to issue an auditors' report that includes our opinion. Reasonable assurance is a high level of assurance but is not absolute assurance and therefore is not a guarantee that an audit conducted in accordance with GAAS will always detect a material misstatement when it exists. The risk of not detecting a material misstatement resulting from fraud is higher than for one resulting from error, as fraud may involve collusion, forgery, intentional omissions, misrepresentations, or the override of internal control. Misstatements are considered material if there is a substantial likelihood that, individually or in the aggregate, they would influence the judgment made by a reasonable user based on the consolidated financial statements.

In performing an audit in accordance with GAAS, we:

- Exercise professional judgment and maintain professional skepticism throughout the audit.
- Identify and assess the risks of material misstatement of the consolidated financial statements, whether due to fraud or error, and design and perform audit procedures responsive to those risks. Such procedures include examining, on a test basis, evidence regarding the amounts and disclosures in the consolidated financial statements.
- Obtain an understanding of internal control relevant to the audit in order to design audit
 procedures that are appropriate in the circumstances, but not for the purpose of expressing
 an opinion on the effectiveness of the Organization's internal control. Accordingly, no such
 opinion is expressed.
- Evaluate the appropriateness of accounting policies used and the reasonableness of significant accounting estimates made by management, as well as evaluate the overall presentation of the consolidated financial statements.
- Conclude whether, in our judgment, there are conditions or events, considered in the aggregate, that raise substantial doubt about the Organization's ability to continue as a going concern for a reasonable period of time.

We are required to communicate with those charged with governance regarding, among other matters, the planned scope and timing of the audit, significant audit findings, and certain internal control related matters that we identified during the audit.

Report on Consolidating Information

Our audit was conducted for the purpose of forming an opinion on the consolidated financial statements as a whole. The consolidating information on pages 18 and 19 are presented for purposes of additional analysis of the consolidated financial statements rather than to present the financial position, results of operations, and cash flows of the individual organizations, and it is not a required part of the consolidated financial statements. Such information is the responsibility of management and was derived from and relates directly to the underlying accounting and other records used to prepare the consolidated financial statements. The consolidated financial statements and certain additional procedures applied in the audit of the consolidated financial statements and certain additional procedures, including comparing and reconciling such information directly to the underlying accounting and other records used to prepare the consolidated financial statements or to the consolidated financial statements themselves, and other additional procedures in accordance with auditing standards generally accepted in the United States of America. In our opinion, the consolidating information is fairly stated in all material respects in relation to the consolidated financial statements as a whole.

August 15, 2023

Mayer Hoffman McCan P.C.

CONSOLIDATED STATEMENT OF FINANCIAL POSITION

December 31, 2022

ASSETS

CURRENT ASSETS Cash and cash equivalents \$ 3,4	198,235
•	77,595
	85,570
· · · ·	151,369 12,769
CASH AND CASH EQUIVALENTS - BOARD DESIGNATED 7	'11,557
CASH AND CASH EQUIVALENTS - STATUTE DESIGNATED	88,658
INVESTMENTS - BOARD DESIGNATED 8,3	343,535
INVESTMENTS - UNDESIGNATED 3	346,941
INVESTMENTS - STATUTE DESIGNATED 2,1	63,036
INVESTMENTS RESTRICTED FOR BENEFIT PLAN 3	329,841
OTHER ASSETS	95,744
DEFERRED RENT - LONG TERM	77,760
PROPERTY AND EQUIPMENT, net	22,384
TOTAL ASSETS \$ 25,6	92,225
LIABILITIES AND NET ASSETS	
CURRENT LIABILITIES Accounts payable \$	98,709
•	83,534
	232,938
·	11,237
	17,911 326,235
· ——	70,564
OTHER LIABILITIES 4	121,881
	92,445
NET ASSETS Net assets without donor restrictions	
· · · · · · · · · · · · · · · · · · ·	92,994
	55,092
·	2 <u>51,694</u> 199,780
	692,225

CONSOLIDATED STATEMENT OF ACTIVITIES AND CHANGE IN NET ASSETS

Year Ended December 31, 2022

SUPPORT AND REVENUE	
Membership fees	
Active	\$ 9,180,991
Inactive	1,202,972
Membership fees penalties	393,400
Sections	327,585
Board of legal specializations	90,350
Admission on motion	90,017
	11,285,315
PROGRAM SERVICE REVENUE	
Regulatory	
Judgement receipts	67,987
Professional services	65,866
Reinstatement fees	13,842
Trust account ethics program	8,200
Miscellaneous charges	19,006
-	174,901
COMPLIANCE	
Board of legal specializations	29,450
Pro Hac Vice fees	572,256
Reinstatement fees	10,266
Mandatory continuing legal education - late fees	500,124
Miscellaneous charges	23,435
	1,135,531
PROFESSIONAL DEVELOPMENT	
Continuing legal education	2,645,510
Convention	571,562
Publications, net of costs of good sold of \$103,174	278,770
Advertising sales	1,204,616
Arizona Attorney magazine	1,105
Sections meetings and conferences	165,960
Contributions and sponsorships	126,484
Membership benefits	98,238
Other miscellaneous	153,283
	5,245,528
ACCESS TO JUSTICE	
Lawyer referral services	
CLIENT PROTECTION FUND	
Assessments	445,640
Restitution receipts	12,191
	457,831
OTHER REVENUE	
Rental income	569,350
Other	21,716
TOTAL SUPPORT AND REVENUE	18,890,172
EXPENSES	
Program Services:	
Regulatory	6,204,146
Compliance	1,655,764
Professional development	6,081,069
Access to justice Client Protection Fund	489,857 501,201
Total program services	14,932,037
Management and general	2,365,671
TOTAL EXPENSES	17,297,708
CHANGE IN NET ASSETS BEFORE INVESTMENT ACTIVITY	1,592,464
Interest and dividends	212,932
Realized and unrealized losses, net of investment expenses	(1,760,795)
CHANGE IN NET ASSETS	44,601
NET ASSETS, BEGINNING OF YEAR	20,455,179
NET ASSETS, END OF YEAR	\$ 20,499,780
	+ ==,:==,:00

Page 20 of 36

CONSOLIDATED STATEMENT OF FUNCTIONAL EXPENSES

Year Ended December 31, 2022

Program Services

		g													
	_			Р	rofessional		Access to		Client	Т	otal Program	M	anagement		
	Regulatory	C	ompliance	De	Development		Justice		Protection Fund		Services		nd General		Total
Salaries and wages	\$ 3,474,663	\$	962,251	\$	2,269,546	\$	193,475	\$	93,420	\$	6,993,355	\$	1,096,827	\$	8,090,182
Employee benefits	514,937	7	167,259		337,728		37,761		16,397		1,074,082		205,272		1,279,354
Payroll taxes	262,190)	73,546		167,916		14,721		6,951		525,324		80,743		606,067
Bank/credit card fees	134,876	6	48,732		163,892		11,470		142		359,112		398		359,510
Claims paid	-		-		-		-		362,376		362,376		-		362,376
Conferences, conventions and meetings	223	3	2,009		1,441,366		293		434		1,444,325		34,385		1,478,710
Contract labor	-		6,507		20,748		-		-		27,255		-		27,255
Contributions	94	ļ	34		14,406		109,077		-		123,611		-		123,611
Depreciation	202,909)	78,589		141,221		20,018		-		442,737		179,665		622,402
Information technology	255,738	3	90,522		242,941		41,987		-		631,188		81,762		712,950
Legal fees	18,180)	-		-		-		11		18,191		58,116		76,307
Member research tool	-		-		80,004		-		-		80,004		-		80,004
Occupancy	210,608	3	82,990		175,201		22,742		11,430		502,971		320,181		823,152
Office expense	93,960)	73,724		607,529		17,956		1,922		795,091		9,336		804,427
Office of Presiding Disciplinary Judge	773,263	3	-		-		-		-		773,263		-		773,263
Professional services	161,752	2	40,877		280,168		7,805		-		490,602		55,357		545,959
Training and development	38,494	ļ	7,135		39,927		1,618		1,601		88,775		36,963		125,738
Other expenses	62,259	<u> </u>	21,589	_	201,650	_	10,934	_	6,517		302,949		206,666		509,615
Total expenses by function Less expenses included with revenues	\$ 6,204,146	5 \$	1,655,764	\$	6,184,243	\$	489,857	\$	501,201	\$	15,035,211	\$	2,365,671	\$	17,400,882
on the statement of activities Publications cost of goods sold				_	(103,174)			_			(103,174)			_	(103,174)
Total expenses included in the expense section of the statement of activities	<u>\$ 6,204,146</u>	<u>}</u>	\$ 1,655,764	<u> </u>	6,081,069		\$ 489,857		\$ 501,20 <u>1</u>	<u>\$</u>	14,932,037	\$	2,365,671	<u>4</u>	517,297,708

CONSOLIDATED STATEMENT OF CASH FLOWS

Year Ended December 31, 2022

CASH FLOWS PROVIDED BY OPERATING ACTIVITIES		
Change in net assets	\$	44,601
Adjustments to reconcile change in net assets to net cash		
provided by operating activities:		
Depreciation		622,402
Realized and unrealized losses on investments		1,732,236
Change in assets and liabilities		
Accounts receivable		(22,457)
Inventories		(28,789)
Prepaid expenses and other assets		(19,097)
Investments restricted for benefit plan		25,055
Accounts payable		(8,926)
Property taxes payable		(3,130)
Accrued liabilities		103,641
Deferred rent		11,754
Membership and other fees collected in advance		61,780
Other liabilities		(12,796)
Net cash provided by operating actitives		2,506,274
CASH FLOWS USED IN INVESTING ACTIVITIES		
Purchases of property and equipment		(498,360)
Purchases of certificates of deposit		(2,529,805)
Redemptions of certificates of deposit		5,058,738
Purchase of investments		(5,242,973)
Sale of investments		29,876
Net cash used in investing activities		(3,182,524)
NET CHANGE IN CASH AND CASH EQUIVALENTS		(676,250)
CASH AND CASH EQUIVALENTS, BEGINNING OF YEAR		4,974,700
CASH AND CASH EQUIVALENTS, END OF YEAR	<u>\$</u>	4,298,450
Cash and cash equivalents	\$	3,498,235
Cash and cash equivalents - board designated		711,557
Cash and cash equivalents - statue designated		88,658
Net cash used in investing activities	\$	4,298,450

NOTES TO CONSOLIDATED FINANCIAL STATEMENTS

Year Ended December 31, 2022

(1) Principal business activity and significant accounting policies

Principal business activity - The State Bar of Arizona ("SBA" or "State Bar") is an Arizona non-profit corporation formed in 1933 and operated under the supervision of the Arizona Supreme Court. SBA regulates approximately 18,500 active attorneys in Arizona and provides education and development programs for the legal profession and the public. The State Bar's mission states that it exists to serve and protect the public with respect to the provision of legal services and access to justice.

Regulatory - Pursuant to Rule 32 of the Supreme Court of Arizona, the State Bar of Arizona assists the Court with the regulation and discipline of persons engaged in the practice of law. The State Bar receives, screens, and investigates complaints against attorneys, which may be dismissed, require remedial action or lead to more formal proceedings resulting in various forms of discipline.

Compliance - Pursuant to Rule 32 of the Supreme Court of Arizona, the State Bar is charged with ensuring the competency of lawyers. Consistent with Rule 44, Legal Specialization, the State Bar administers a program through the Board of Legal Specialization in order to improve the quality of legal services. Additionally, in accordance with Rule 45, Mandatory Continuing Legal Education, the State Bar ensures active members complete required continuing legal education on an annual basis. The State Bar also assists in processing Pro Hac Vice Admissions under Rule 39 and processes In House Counsel registrations under Rule 38.

Professional development - Pursuant to Rule 32 of the Supreme Court of Arizona, the State Bar is to conduct educational programs regarding substantive law, best practices, procedure and ethics and provide forums for discussion regarding the administration of justice and practice of law. The State Bar is also responsible for fostering ideals of integrity, learning, competence, and public service among attorneys and serve the professional needs of its members. The State Bar fosters professional development of attorneys through opportunities to serve on advisory groups, committees, sections, and task forces, and by providing continuing legal education, practice management assistance, legal resources and various other member services.

Access to justice - Pursuant to Rule 32 of the Supreme Court of Arizona, the State Bar mission includes access to justice, which involves efforts to improve access to our legal system for all Arizonians. The Bar carries out this task through its Public Service Center by supporting various legal aid organizations, assisting with access to attorneys, working to educate the public about the legal process, and by supporting the Supreme Court's Access to Justice Commission.

Client Protection Fund - The Client Protection Fund of the State Bar of Arizona ("CPF"): the CPF was established on January 7, 1961, by the Supreme Court of Arizona, pursuant to Arizona Revise Statutes Ct. 32(d)(8). The CPF is a trust that is an entity separate from the State Bar of Arizona but exists as part of the State Bar's business structure. Authority to revoke or amend the Declaration of Trust, which established the CPF, is delegated to the Board of Governors of the State Bar of Arizona. The Declaration of Trust was amended and restated in its entirety on December 13, 2013 and further amended on November 21, 2014, September 29, 2017 and April 16, 2021.

The purpose of the CPF is to promote the public confidence in the administration of justice and the integrity of the legal profession by reimbursing losses caused by the dishonest conduct of lawyers admitted and licensed to practice in Arizona, occurring in the course of the client-lawyer or fiduciary responsibility between the lawyer and the claimant.

NOTES TO CONSOLIDATED FINANCIAL STATEMENTS

Year Ended December 31, 2022

(1) Principal business activity and significant accounting policies (continued)

Principles of consolidation - The consolidated financial statements include the accounts of State Bar of Arizona and the CPF because SBA has both control of and an economic interest in the CPF. All significant intercompany accounts and transactions have been eliminated in consolidation. Unless otherwise noted, these consolidated entities are hereinafter referred to as "the Organization".

Basis of presentation - The Organization maintains its accounts in accordance with the principles and practices of fund accounting. Fund accounting classifies various resources in accordance with activities or objectives as specified, in accordance with regulations, restrictions, or limitations imposed by sources outside of the Organization, or in accordance with directions issued by the governing board.

Management's use of estimates - The preparation of consolidated financial statements in conformity with U.S. generally accepted accounting principles requires management to make estimates and assumptions that affect the reported amounts of assets and liabilities and disclosure of contingent assets and liabilities at the date of the consolidated financial statements, and the reported amounts of revenues and expenses during the reporting period. Actual results could differ from those estimates.

Cash and cash equivalents - For purposes of the consolidated statement of cash flows, highly liquid investments with a maturity of three months or less at date of purchase are considered cash equivalents. No restricted cash balances existed at December 31, 2022.

The Organization maintains cash balances at various financial institutions. Deposits at each institution are insured in limited amounts by the Federal Deposit Insurance Corporation (FDIC) up to \$250,000. The Organization has not experienced any loss in such accounts.

Accounts receivable - Accounts receivable consist of program service fees, all of which are due in less than one year and, accordingly, are presented as current assets in the accompanying consolidated financial statements. The Organization is exposed to certain credit risk. The Organization manages its risk by regularly reviewing its accounts and by providing appropriate allowances for uncollectible accounts. The Organization deems accounts over 90 days old to be past due. The Organization does not charge interest on late accounts. Accounts receivable are stated at the amount management expects to collect. Management provides for probable uncollectible amounts through a charge to revenue and a credit to the allowance for uncollectible accounts based on its assessment of the current status of individual balances. Balances that are still outstanding after management has used reasonable collection efforts are written off through a charge to the allowance for uncollectible accounts and a credit to accounts receivable. As of December 31, 2022, the total allowance for uncollectible accounts was approximately \$4,000.

Inventories - Inventories are measured at the lower of cost, determined on a first in, first out basis, or net realizable value. Net realizable value is the estimated selling price in the ordinary course of business, less reasonably predictable costs of completion, disposal, and transportation. As of December 31, 2022, inventories consisted of handbooks and textbooks for sale.

Investments - The Organization reports investments in equity securities at fair value. The fair values of investments are based on quoted market prices. Investment income and gains and losses are recorded as increases or decreases in the consolidated statement of activities and change in net assets.

NOTES TO CONSOLIDATED FINANCIAL STATEMENTS

Year Ended December 31, 2022

(1) Principal business activity and significant accounting policies (continued)

Property and equipment - Property and equipment additions \$5,000 and above for building and improvements, \$10,000 or above for tenant leasehold improvements, and \$2,500 and above for all other additions, are recorded at cost, or if donated, at fair value on the date of donation. When assets are sold or otherwise disposed of, the cost and related depreciation are removed from the accounts, and any remaining gain or loss is included in the consolidated statement of activities and change in net assets. Costs of maintenance and repairs that do not improve or extend the useful lives of the respective assets are expensed currently.

Depreciation of property and equipment is computed using the straight-line method over the following estimated range of useful lives:

Building, building and land improvements
Furniture and equipment
Computer software and hardware
Capitalized leased assets or
leasehold improvements

10 – 39 years 4 – 10 years 3 – 5 years Lesser of the useful life of the asset or the lease term

The Organization reviews the carrying values of property and equipment for impairment whenever events or circumstances indicate that the carrying amount of an asset may not be recoverable. When considered impaired, an impairment loss is recognized to the extent carrying value exceeds the fair value of the asset. There were no indicators of asset impairment during the year ended December 31, 2022.

Membership and other fees collected in advance - Membership fees are assessed in November for the following membership period, which correlates with the Organization's fiscal year. All such fees collected prior to the current year end are recorded as deferred revenue and included in membership and other fees collected in advance in the accompanying consolidated statement of financial position. Additionally, registration fees for Continuing Learning Education (CLE) consists of both "live" and online and on demand courses. All registration fees collected in advance of live events, completion of course or expiration of course access is recorded as membership and other fees collected in advance. Deferred revenue is recognized as income in the year in which it is earned.

Net assets - Net assets, revenues, gains, and losses are classified based on the existence or absence of donor-imposed restrictions. Accordingly, net assets and changes therein are classified and reported as follows:

Net Assets without Donor Restrictions - Net assets that are not subject to donor-imposed restrictions and may be expended for any purpose in performing the primary objectives of the Organization. These net assets may be used at the discretion of the Organization's management and Board of Governors.

Net Assets with Donor Restrictions - Net assets subject to stipulations imposed by donors, and grantors. Some donor restrictions are temporary in nature; those restrictions will be met by actions of the Organization or by the passage of time. Other donor restrictions are perpetual in nature, whereby the donor has stipulated the funds be maintained in perpetuity. The Organization had no donor restricted net assets as of December 31, 2022.

NOTES TO CONSOLIDATED FINANCIAL STATEMENTS

Year Ended December 31, 2022

(1) Principal business activity and significant accounting policies (continued)

Revenue from contracts with customers - The State Bar Association ("the Association") has multiple revenue streams that are accounted for as exchange transactions as described below.

Membership fees – Members join the State Bar Association for calendar year annual periods. The Association has allocated the total membership transaction price to the benefits available. As all membership terms terminate at the reporting period end date, all membership revenue is recognized in the calendar year in which it applies. Members generally pay the annual fee in advance. Late fees associated with membership dues are recognized in the period in which they are assessed. Unearned membership dues are reflected as contract liabilities on the consolidated statement of financial position.

Continuing legal education - Continuing legal education ("CLE") revenue is reported at an amount that reflects the consideration to which the Association expects to be entitled in exchange for providing services to their customers. CLE fees grant the right for the customer to access specified programs. As a CLE registration is for a specific event, the Association considers the contract to be a single performance obligation that is met at the point in time in which the CLE program is completed by the customer. Customers may pay in advance of or on the date of the program, generally resulting in contract liabilities.

Other revenue - Other revenue includes Pro Hac Vice, publications revenue, advertising, and other regulatory and compliance fees and is reported at an amount that reflects the consideration to which the Association expects to be entitled in exchange for the goods or services. Amounts received for other fees are recorded as revenue at the point in time the goods or services are transferred to the customer. Payment is due at the time of the sale and this transaction may result in accounts receivable.

As of December 31, 2022 the CPF received a \$20 annual assessment from each active and inactive member of the Organization. This is not part of the member's bar fees, but a separate assessment established by the Arizona Supreme Court. Assessments are recognized in the year for which they are assessed.

The beginning and ending balances for contract liabilities and contract assets are as follows:

	rec	Accounts receivable - 1/1/22		ecounts eivable - 2/31/22	_	Contract liability - 1/1/22	Contract liability - 12/31/22		
Membership fees	\$	-	\$	-	\$	2,412,460	\$	2,541,454	
Continuing legal education		-		-		365,885		288,887	
Other fees		53,139		77,595		486,110		495,894	
Total	\$	53,139	\$	77,595	\$	3,264,455	\$	3,326,235	

For the year ended December 31, 2022, revenue recognized under a point in time convention totaled approximately \$7,239,637. For the year ended December 31, 2022, revenue recognized under an over-time convention totaled approximately \$10,891,917, which includes membership dues.

NOTES TO CONSOLIDATED FINANCIAL STATEMENTS

Year Ended December 31, 2022

(1) Principal business activity and significant accounting policies (continued)

Contributions - Contributions received are recorded as net assets without donor restrictions or net assets with donor restrictions depending on the existence and/or nature of any donor-imposed restrictions. Contributions that are restricted by the donor are reported as an increase in net assets without donor restrictions if the restriction expires in the reporting period in which the contribution is recognized. All other donor restricted contributions are reported as an increase in net assets with donor restrictions, depending on the nature of restriction. When a restriction expires (that is, when a stipulated time restriction ends, or purpose restriction is accomplished), net assets with donor restrictions are reclassified to net assets without donor restrictions and reported in the consolidated statement of activities and change in net assets as net assets released from restrictions.

Sponsorship revenue – Sponsorship revenue is accounted for in accordance with ASC 958-605 as an unconditional promise to give. Sponsorship revenue is included in the accompanying consolidated statement of activities as follows:

Contributions and sponsorships	\$ 126,484
Convention	 54,450
Total sponsorship revenue	\$ 180,934

Donated materials and services - Donated materials and services are reflected as contributions in the accompanying consolidated financial statements at their estimated fair values as of the date of donation. Donated services are recognized as contributions if the services create or enhance nonfinancial assets, or require specialized skills are performed by people with those skills and would otherwise be purchased. The Organization utilizes and depends on the services of volunteers to perform a variety of tasks that assist the Organization with specific programs. The value of this contributed time is not reflected in these consolidated financial statements since the services did not require specialized skills and it was not susceptible to objective measurement.

Rental income - Commercial space is rented under long-term operating lease agreements and rent income related to commercial space is recorded on a straight-line basis. Rent income from tenants is recognized in the month in which it is earned rather than received. Any rent received prior to the month of occupancy is reported as prepaid rent. Tenant securities deposits are included in other long-term liabilities.

Advertising and promotion costs - The Organization expenses advertising and promotion costs as incurred. Advertising and promotion expense for the year ended December 31, 2022 was \$48,612.

Functional expense allocation - The costs of providing program and supporting services activities have been summarized on a functional basis in the consolidated statement of activities and change in net assets. The consolidated statement of functional expenses presents the natural classification detail of expense by function. Accordingly, certain departmental costs have been allocated among the programs and supporting services benefited by natural classification. Such allocations are determined by management on an equitable basis.

NOTES TO CONSOLIDATED FINANCIAL STATEMENTS

Year Ended December 31, 2022

(1) Principal business activity and significant accounting policies (continued)

The departmental expenses that are allocated by natural classification include the following:

Expense
Occupancy
Information technology
Office support services
Communications
Tucson support office

Method of Allocation
Square footage
Full time equivalent
Full time equivalent
Full time equivalent
Full time equivalent

Income and certain excise taxes - SBA is organized as an Arizona non-profit corporation. The Internal Revenue Service has determined that SBA is exempt from federal income taxes under Section 501(a) of the Internal Revenue Code as an organization described in Section 501(c)(6). Management has determined the CPF is a grantor trust and as such it is a disregarded entity treated as a division of SBA solely for income tax purposes. Accordingly, contributions to either organization do not qualify for the charitable contribution deduction under Section 170(b)(1)(A). The combined entity is annually required to file a Return of Organization Exempt from Income Tax (Form 990) with the IRS. In addition, the combined entity is generally subject to income tax on net income that is derived from business activities that are unrelated to their exempt purposes and it files an Exempt Organization Business Income Tax Return (IRS Form 990-T) and the Arizona equivalent (Form 99-T) to report its unrelated business taxable income.

SBA believes that it has appropriate support for any material income tax positions taken, and, as such, does not have any uncertain tax positions that are material to the consolidated financial statements. SBA would recognize future accrued interest and penalties related to unrecognized tax benefits and liabilities in income tax expense if such interest and penalties are incurred. The Organization's federal Form 990, 990-T and Arizona Form 99-T are no longer subject to tax examination for years before 2019 and 2018, respectively.

Fair value measurements - The Organization's significant financial instruments include investments, and deferred compensation plan assets. For these financial instruments, carrying values approximate fair value. FASB ASC 820-10, *Fair Value Measurement*, establishes a common definition for fair value to be applied to accounting principles generally accepted in the United States of America requiring the use of fair value, establishes a framework for measuring fair value, and expands disclosures about such fair value measurements. Fair value is the price that would be received to sell an asset or paid to transfer a liability in an orderly transaction in the principal, or most advantageous, market at the measurement date under current market conditions regardless of whether that price is directly observable or estimated using another valuation technique. Inputs used to determine fair value refer broadly to the assumptions that market participants would use in pricing the asset including assumptions about risk. Inputs may be observable or unobservable. Observable inputs are inputs that reflect the assumptions market participants would use in pricing the asset or liability based on market data obtained from sources independent of the reporting entity. Unobservable inputs are inputs that reflect the reporting entity's own assumptions about the assumptions market participants would use in pricing the asset or liability based on the best information available.

NOTES TO CONSOLIDATED FINANCIAL STATEMENTS

Year Ended December 31, 2022

(1) Principal business activity and significant accounting policies (continued)

A three-tier hierarchy categorizes the inputs as follows:

Level 1 - Quoted prices (unadjusted) in active markets for identical assets or liabilities that the Organization can access at the measurement date.

Level 2 - Inputs other than quoted prices included within Level 1 that are observable for the asset or liability, either directly or indirectly. These include quoted prices for similar assets or liabilities in active markets, quoted prices for identical or similar assets or liabilities in markets that are not active, inputs other than quoted prices that are observable for the asset or liability, and market-corroborated inputs.

Level 3 - Unobservable inputs for the asset or liability. In these situations, the Organization develops inputs using the best information available in the circumstances.

In some cases, the inputs used to measure the fair value of an asset or a liability might be categorized within different levels of the fair value hierarchy. In those cases, the fair value measurement is categorized in its entirety in the same level of the fair value hierarchy as the lowest level input that is significant to the entire measurement.

Assessing the significance of a particular input to entire measurement requires judgment, taking into account factors specific to the asset or liability. The categorization of an asset within the hierarchy is based upon the pricing transparency of the asset and does not necessarily correspond to the Organization's assessment of the quality, risk or liquidity profile of the asset or liability.

All the Organization's investment assets are classified within Level 1 because they are comprised of openend mutual funds with readily determinable fair values based on daily redemption values.

Recent accounting pronouncements - In February 2016, the FASB issued ASU No. 2016-02, Leases (Topic 842). ASU 2016-02 requires that a lease liability and related right-of-use-asset representing the lessee's right to use or control the asset be recorded on the consolidated statement of financial position upon the commencement of all leases except for short-term leases. Leases will be classified as either finance leases or operating leases, which are substantially similar to the classification criteria for distinguishing between capital and operating leases under legacy lease accounting guidance. The Organization adopted this lease accounting standard effective January 1, 2022 and utilized all of the available practical expedients. The adoption had no material impact on the Organization's consolidated financial statements.

Subsequent events - The Organization has evaluated subsequent events through August 15, 2023, which is the date the consolidated financial statements were available to be issued.

(2) Certificates of deposit

In 2021, the CPF invested in the Certificate of Deposit Account Registry Service ("CDARS"). The CDARS program allows the Organization to purchase certificates of deposit, each within the applicable federal insurance limit, from participating U.S. banks. All certificates of deposit were recorded at amortized cost and matured in 2022. The balance of the CDARS at maturity were \$2,529,224 and were re-invested into the Client Protection Fund Vanguard account, which consists of mutual funds, and cash.

NOTES TO CONSOLIDATED FINANCIAL STATEMENTS

Year Ended December 31, 2022

(3) Liquidity and availability of resources

Financial assets available for general expenditure, that is, without donor or other restrictions limiting their use, within one year of the balance sheet date are as follows:

Financial assets at year-end		
Cash and cash equivalents	\$	3,498,235
Cash and cash equivalents – Board designated		711,557
Cash and cash equivalents – Statute designated		88,658
Investments – Board designated		8,343,535
Investments – Undesignated		346,941
Investments – Statute designated		2,163,036
Investments restricted for benefit plan		329,841
Accounts receivable, net		77,595
Total financial assets available within one year		15,559,398
Less:		
Investments restricted for benefit plan		329,841
Board-designated funds		9,055,092
Statute designated funds		2,251,694
		11,636,627
Financial assets available to meet general expenditures		
over the next twelve months	<u>\$</u>	3,922,771

As part of the Organization's liquidity management, it has a policy to structure its financial assets to be available as its general expenditures, liabilities, and other obligations come due. Additionally, the Organization had Board-designated net assets without donor restrictions that, while the Organization does not intend to spend for these purposes, the amounts could be made available for current operations, if necessary upon Board approval.

(4) <u>Investments and fair value measurements</u>

The following table presents investments measured at fair value on a recurring basis at December 31, 2022.

			Fair Value Measurements at Report Date Using					
		Total		uoted Prices in Active Markets for Identical Assets Level 1	Significant Other Observable Inputs Level 2		Significant Unobservable Inputs Level 3	
Assets	_		_		_		_	
Equity mutual funds	\$	5,514,856	\$	5,514,856	\$	-	\$	-
Fixed income mutual funds		5,338,656		5,338,656		-		-
Equity securities for								
benefit plan		329,841		329,841		-		
Total	\$	11,183,353	\$	11,183,353	\$	-	\$	-

The Organization had no other assets or liabilities subject to recurring fair value measurement at December 31, 2022.

NOTES TO CONSOLIDATED FINANCIAL STATEMENTS

Year Ended December 31, 2022

(5) Property and equipment

Property and equipment consisted of the following at December 31, 2022:

Land	\$	1,753,943
Land improvements		116,195
Buildings		7,739,696
Building improvements		5,937,102
Furniture and equipment		2,059,931
Computer hardware		1,371,517
Computer software		615,082
Total cost or donated value		19,593,466
Accumulated depreciation	(\$	<u>10,171,082</u>)
Property and equipment, net	\$	9,422,384

(6) Net assets

Each of the Organization's 31 sections charge separate fees and may only spend out of their current year income or their cumulative surplus, if any. The remaining balances are designated by the Organization's Board of Governors for that specific section. The section carryover totaled \$711,557 as of December 31, 2022.

The Board of Directors adopted a cash reserve policy during the year ended December 31, 2017 which established a Member Fees Reserve and Capital Projects Reserves. During the year ended December 31, 2022, the Board of Governors amended the Reserves Policy adding the Opportunity Reserve which was established to provide needed cash resources for targets of opportunity or need that further the mission of the organization such as special projects, innovation, mission driven expenses and unexpected emergencies.

As of December 31, 2022, the funds have been designated and allocated between the reserve accounts as follows:

Capital Reserve	\$ 2,677,405
Annual Fees Reserve	4,275,405
Section Carryover	711,557
Opportunity Reserve	 1,390,725
Total Board Designated	\$ 9,055,092

Additionally, the net assets of the CPF are designated by Arizona State Statue to only be used for the purposes of the CPF as set forth in the trust agreement and per statute mandate.

(7) <u>Leasing activities</u>

The Organization leases office space to the Arizona Foundation for Legal Services & Education (the "Foundation"), a related party, under an operating lease agreement ending on January 31, 2028. In addition to this lease agreement, the State Bar has a memorandum of understanding in which the State Bar donates 1% of membership fees collected to the Foundation. This donation is required to be utilized to implement pro bono legal service programs and promote pro bono involvement with legal services. For years beginning 2019 and forward, the reduction of rent is expected to be \$60,000 annually, to be adjusted based on the actual membership fees collected. Minimum future rental payments to be received under this lease including the above referenced in-kind reductions at December 31, 2022 are as follows:

NOTES TO CONSOLIDATED FINANCIAL STATEMENTS

Year Ended December 31, 2022

(7) Leasing activities (continued)

Years Ending December 31,	
2023	\$ 96,552
2024	96,759
2025	96,759
2026	96,759
2027	96,759
Thereafter	8,063
Total minimum lease receipts	<u>\$ 491,651</u>

The Organization also leases office space to unrelated third parties. The lease terms call for monthly payments of approximately \$33,816 maturing through November 2027. Minimum future rental payments to be received on these non-cancelable leases at December 31, 2022 are as follows:

Years Ending December 31,	
2023	\$ 433,10
2024	435,57
2025	439,37
2026	371,07
2027	320,02
Total minimum lease receipts	\$ 1,999,13 ¹

(8) Retirement plans

Defined contribution plan - SBA sponsors a defined contribution plan (the Plan) qualified under Section 401(k) of the Internal Revenue Code covering substantially all employees who meet specified age and years of service requirements. SBA may make discretionary contributions on behalf of participants. This plan was amended in March 2021 to clarify definitions per the Plan Document. The entry date is the first day of the month following the date the employee satisfies the eligibility requirements. The plan includes an automatic deferral feature and safe harbor plan. Under the safe harbor election SBA is required to make safe harbor matching contributions equal to 100% of the salary deferrals that do not exceed 1% of the employee's compensation plus 50% of the employee's salary deferrals between 1% and 6% of compensation. The safe harbor matching contribution is subject to a different vesting schedule from the employer discretionary non-elective contributions to the plan. The vesting schedule for the employer qualified safe harbor contributions is 0% for one year of service or less and 100% for two years of service or more. During the year ended December 31, 2022, SBA contributed approximately \$428,000 to the 401(k) plan.

Deferred compensation plan - The Organization sponsors a non-qualified deferred compensation plan (the Non-Qualified 457b Plan) for top management employees. This plan allows for deferral of employee salary, as well as discretionary contributions from SBA. Participant contributions are fully vested upon funding. Discretionary employer contributions are made in the first quarter of each fiscal year and fully vest on June 30 of the same year. As of December 31, 2022, all contributions to this plan are fully vested. This plan was restated as of January 1, 2015 and maintains all qualities and characteristics with the exception employees are divided between two tiers with only the top tier eligible to benefit from discretionary employer contributions, and that vesting is achieved over the employee's period of service. The liability related to the plan totaled approximately \$330,000 at December 31, 2022 and is included in other liabilities on the consolidated statement of financial position. During the year ended December 31, 2022, SBA contributed \$30,000 to the 457b plan.

NOTES TO CONSOLIDATED FINANCIAL STATEMENTS

Year Ended December 31, 2022

(9) Related parties

SBA appoints six of the 25 members of the Board of Directors for the Foundation. Transactions with the Foundation include the following as of and for the year ended December 31, 2022:

In-kind expense - rent (see Note 7)	\$ 60,000
In-kind advertising revenue	\$ 3,530
In-kind expense – convention booth	\$ 1,550
Accounts payable	\$ 87,016
Rental income - straight line (see Note 7 – includes common area	
maintenance recovery)	\$ 147,930
Expenses (cash paid - 1% Pro Bono & Mock Trial)	\$ 58,769

(10) Risks and uncertainties

Investments are exposed to various risks such as interest rate, market and credit risks. Due to the level of risk associated with certain investment securities, it is at least reasonably possible that changes in risks in the near term could materially affect account balances and the amounts reported in the accompanying financial statements.

From time to time, the Organization may become involved in various legal proceedings. In the opinion of management, any liability resulting from such proceedings would not have a material adverse effect on the consolidated financial statements.

(11) Commitments

As of December 31, 2022, SBA had signed various contracts with convention locations for future years. These contracts include minimum revenue guarantees and are subject to a cancellation fee if terminated early. The following is a summary of approximate future minimum guaranteed payments under these contracts:

Years Ending December 31,	
2023	\$ 488,327
2024	87,086
2025	106,000
Total minimum payments	\$ 681,413

SUPPLEMENTARY INFORMATION

SUPPLEMENTARY INFORMATION

CONSOLIDATING STATEMENT OF FINANCIAL POSITION

December 31, 2022

ASSETS	_	SBA		CPF	Eli	iminations	_	Total
CURRENT ASSETS Cash and cash equivalents Accounts receivable, net Inventories Prepaid expenses and other assets	\$	3,463,236 115,435 85,570 451,369	\$	34,999 105,900 - -	\$	- (143,740) - -	\$	3,498,235 77,595 85,570 451,369
TOTAL CURRENT ASSETS	_	4,115,610		140,899		(143,740)		4,112,769
CASH AND CASH EQUIVALENTS - BOARD DESIGNATED		711,557		-		-		711,557
CASH AND CASH EQUIVALENTS - STATUTE DESIGNATED		-		88,658		-		88,658
INVESTMENTS - BOARD DESIGNATED		8,343,535		-		-		8,343,535
INVESTMENTS - UNDESIGNATED		346,941		-		-		346,941
INVESTMENTS - STATUTE DESIGNATED		-		2,163,036		-		2,163,036
INVESTMENTS RESTRICTED FOR BENEFIT PLAN		329,841		-		-		329,841
OTHER ASSETS		95,744		-		-		95,744
DEFERRED RENT - LONG TERM		77,760		-		-		77,760
PROPERTY AND EQUIPMENT, net	_	9,422,384						9,422,384
TOTAL ASSETS	\$	23,443,372	\$	2,392,593	\$	(143,740)	\$	25,692,225
LIABILITIES AND NET ASSETS								
CURRENT LIABILITIES Accounts payable Property taxes payable Accrued liabilities Prepaid rent liability Deferred rent - short term Membership and other fees collected in advance TOTAL CURRENT LIABILITIES	\$	98,709 83,534 1,338,839 11,237 17,911 3,223,175 4,773,405	\$	37,839 - 103,060 140,899	\$	- (143,740) - - - (143,740)	\$	98,709 83,534 1,232,938 11,237 17,911 3,326,235 4,770,564
OTHER LIABILITIES TOTAL LIABILITIES	_	421,881 5,195,286		140,899		(143,740)	_	421,881 5,192,445
NET ASSETS Net assets without donor restrictions Undesignated Board designated Statute designated	_	9,192,994 9,055,092	_	- - 2,251,694		- - -		9,192,994 9,055,092 2,251,694
TOTAL NET ASSETS	_	18,248,086		2,251,694	_		_	20,499,780
TOTAL LIABILITIES AND NET ASSETS	\$	23,443,372	\$	2,392,593	\$	(143,740)	\$	25,692,225

SUPPLEMENTARY INFORMATION

CONSOLIDATING STATEMENT OF ACTIVITIES AND CHANGE IN NET ASSETS

Year Ended December 31, 2022

Perform No Pict/Pict/Pict No Pict/Pict No						
Membership frees	SUPPORT AND REVENUE	_	SBA	CPF	Eliminations	Total
Activo						
Membership fees penalises \$334,00	•	\$	9,180,991	\$ -	\$ -	\$ 9,180,991
Sections	Inactive		1,202,972	-	-	1,202,972
Board of legal specializations				-	-	
Manission on molion 11285.15 .				-	-	
PROCESSION 1.1285.315				-	-	
PROPERTY	Admission on motion	_				
Regulatory	DDOCDAM CEDVICE DEVENUE	_	11,200,313			11,200,310
Juggment recepts						
Professional services			67.987	_	_	67.987
Trial account ethics program 8,200			,	-	-	
19,006 1	Reinstatement fees		13,842	-	-	13,842
COMPLIANCE	Trust account ethics program			-	-	8,200
COMPLIANCE Soard of legal specializations 29,450	Miscellaneous charges	_				
Board of legal specializations		_	174,901			174,901
138,68						
Pro Hac Vice fees 572,256 572,256 572,256 58,103,256 58,10	• ,		,	-	-	29,450
Renislatement flees				-	(138,684)	-
Mandatory confining legal education - late fees 500,124 1 500,124 Miscellaneous charges 23,435 1 23,435 PROFESSIONAL DEVELOPMENT 2 41,515,135 1 2,345,510 Continuing legal education 2,945,510 2 2,545,510 2 2,545,510 Convention 51,562 1 5 5 5 5 1,562 1 5,15,562 2 2,645,510 2 2,645,510 2 2,745,755 2 2,645,510 2 2,745,750 2 2,745,750 2 2,745,750 2 2,745,750 2 2,745,750 2 2,745,750 2 2,745,750 2 2,745,750 2 2,745,750 2 1,105 3 4 1,105 3 1,105 3 4 1,105 3 1,105 3 1,105 3 1,105 3 1,105 3 1,105 3 1,105 3 1,105 3 1,105 3 1,105 3				-	-	
PROFESSIONAL DEVELOPMENT				-	-	,
PROFESSIONAL DEVELOPMENT				-	-	,
PROFESSIONAL DEVELOPMENT	missional sour statiges	_			(138 684)	
Continuing legal education	DROFESSIONAL DEVELOPMENT	_	1,274,210		(100,001)	1,100,001
Convention			2 645 510	_	_	2 645 510
Publications, net of cost of goods sold of \$103,174 278,770				_	_	, ,
Autona Attorney magazine				-	-	
Sections meetings and conferences 155,960 . . 155,284 Contributions and sponserships 162,484 . . 128,284 . . . 182,848 .	Advertising sales		1,204,616	-	-	1,204,616
Contributions and sponsorships				-	-	
Membership benefits Other miscellaneous 98,238 cm. 153,283 cm.				-	-	
Other miscellaneous 153,283 - - 153,283 ACCESS TO JUSTICE Lawyer referral services 5,245,528 - - 5,245,528 CLIENT PROTECTIONS FUND -				-	-	
ACCES TO JUSTICE 5.245,528 - - 5.245,528 CLIENT PROTECTIONS FUND -				-	-	
ACCESS TO JUSTICE Lawyer referral services CLIENT PROTECTIONS FUND Assessments Restitution receipts COTHER REVENUE Rental income TOTAL SUPPORT AND REVENUE EXPENSES Program Services: Regulatory Regulatory Regulatory Regulatory Access to justice Compliance Access to justice Access to justice Access to justice Total program services Client Protection Fund Total program services Regulatory Access to justice Access to justice Access to justice Access to justice Total program services Access to justice Access to justic	Other miscellaneous	_				
CLIENT PROTECTIONS FUND Assessments A 446,100 (460) 445,640 Assessments A 458,291 Assessments A 458,291 A	ACCESS TO HISTICE	_	3,243,320			3,243,320
CLIENT PROTECTIONS FUND Assessments - 446,100 (460) 445,640 Restitution receipts - 12,191 - 12,191 OTHER REVENUE - 458,291 (460) 457,831 Other 569,350 - - 569,350 Other 21,716 - - 21,716 TOTAL SUPPORT AND REVENUE 18,571,025 458,291 (139,144) 18,890,172 EXPENSES *** *** 21,716 - - 21,716 TOTAL SUPPORT AND REVENUE 18,571,025 458,291 (139,144) 18,890,172 EXPENSES *** *** 452,914 6204,146 - - 21,716 - - 502,144 6204,146 - - 6204,146 - - - 6,204,146 - - 6204,146 - - - 6,081,069 - - 6,081,069 - - 501,201 - 1,082,671 -			_	_	_	_
Assessments Restriction receipts - 446,100 12,191 1 - 12,191 1 - <td>,</td> <td></td> <td></td> <td></td> <td></td> <td></td>	,					
Assessments Restriction receipts - 446,100 12,191 1 - 12,191 1 - <td>CLIENT PROTECTIONS FUND</td> <td></td> <td></td> <td></td> <td></td> <td></td>	CLIENT PROTECTIONS FUND					
Restitution receipts			_	446,100	(460)	445,640
OTHER REVENUE Rental income 569,350 - - 569,350 Other 21,716 - - 21,716 TOTAL SUPPORT AND REVENUE 18,571,025 458,291 (139,144) 18,890,172 EXPENSES Program Services: - - 6,204,146 - - 6,204,146 Compliance 1,783,478 - (127,714) 1,655,764 Compliance 1,783,478 - - 6,081,069 Access to justice 489,857 - - 6,081,069 Access to justice 489,857 - - 501,201 Total program services 14,558,550 501,201 (127,714) 14,932,037 Management and general 2,377,101 - (11,430) 2,365,671 TOTAL EXPENSES 16,935,661 501,201 (139,144) 17,297,708 CHANGE IN NET ASSETS BEFORE INVESTMENT ACTIVITY 1,635,374 47,154 - 2,212,932 Realized and unrealized losses, net of investme	Restitution receipts		-	12,191	`- ′	12,191
Rental income Other 569,350 (21,716)			-	458,291	(460)	457,831
Other TOTAL SUPPORT AND REVENUE 21,716 18,571,025 2458,291 (139,144) 21,716 18,890,172 EXPENSES Program Services: 8 8 8 8 8 8 8 8 8 9 1,783,478 1.00 1 6 204,146 1.00 1 6 6 204,146 1.00 1 6 6 204,146 1.00 1 6 6 204,146 1.00 1 6 6 204,146 1.00 1 6 6 204,146 1.00 1 6 6 204,146 1.00 1 6 6 204,146 1.00 1 6 6 204,146 1.00 6 204,146 1.00 6 6 204,146 1.00 6 204,146 1.00 6 204,146 1.00 6 204,146 1.00 6 204,146 1.00 6 204,146 1.00 6 204,146 1.00 6 204,146 1.00 6 204,146 1.00 6 204,146 1.00 6 204,851,76 40,810 1.00 20,20,20 6 201,20 20,20,20 20,20 20,20 20,20 20,20 20,20	OTHER REVENUE					
EXPENSES Frogram Services: Regulatory 6,204,146 -	Rental income		569,350	-	-	569,350
EXPENSES Program Services: Regulatory Compliance 1,783,478 Professional development Access to justice Access to justice Total program services Management and general TOTAL EXPENSES CHANGE IN NET ASSETS BEFORE INVESTMENT ACTIVITY EXPENSES CHANGE IN NET ASSETS CHANGE IN NET ASSETS EXPENSES B (344,186) A (204,146)	Other		21,716			21,716
Program Services: Regulatory 6,204,146 - - 6,204,146 Compliance 1,783,478 - (127,714) 1,655,764 Professional development 6,081,069 - - 6,081,069 Access to justice 489,857 - - 489,857 Client Protection Fund - - 501,201 - 501,201 Total program services 14,558,550 501,201 (127,714) 14,932,037 Management and general 2,377,101 - (11,430) 2,365,671 TOTAL EXPENSES 16,935,651 501,201 (139,144) 17,297,708 CHANGE IN NET ASSETS BEFORE INVESTMENT ACTIVITY 1,635,374 (42,910) - 1,592,464 Interest and dividends 16,935,651 501,201 (139,144) 17,297,708 CHANGE IN NET ASSETS 47,154 - 212,932 CHANGE IN NET ASSETS 388,787 (344,186) - 44,601 NET ASSETS, BEGINNING OF YEAR 17,859,299 2,595,880 - 20,455,17	TOTAL SUPPORT AND REVENUE	_	18,571,025	458,291	(139,144)	18,890,172
Program Services: Regulatory 6,204,146 - - 6,204,146 Compliance 1,783,478 - (127,714) 1,655,764 Professional development 6,081,069 - - 6,081,069 Access to justice 489,857 - - 489,857 Client Protection Fund - - 501,201 - 501,201 Total program services 14,558,550 501,201 (127,714) 14,932,037 Management and general 2,377,101 - (11,430) 2,365,671 TOTAL EXPENSES 16,935,651 501,201 (139,144) 17,297,708 CHANGE IN NET ASSETS BEFORE INVESTMENT ACTIVITY 1,635,374 (42,910) - 1,592,464 Interest and dividends 16,935,651 501,201 (139,144) 17,297,708 CHANGE IN NET ASSETS 47,154 - 212,932 CHANGE IN NET ASSETS 388,787 (344,186) - 44,601 NET ASSETS, BEGINNING OF YEAR 17,859,299 2,595,880 - 20,455,17			·			
Regulatory Compliance 6,204,146 1,783,478 - - 6,204,146 1,655,764 Professional development Access to justice 6,081,069 489,857 - - 6,081,069 489,857 Client Protection Fund - 501,201 501,201 - 501,201 127,714 14,932,037 Management and general TOTAL EXPENSES 2,377,101 16,935,651 - (11,430) 17,297,708 2,365,671 16,935,651 501,201 139,144 17,297,708 CHANGE IN NET ASSETS BEFORE INVESTMENT ACTIVITY 1,635,374 16,5778 16,472,565 47,154 42,910 - 1,592,464 CHANGE IN NET ASSETS 165,778 17,400,795 47,154 17,400,795 - 212,932 17,400,795 CHANGE IN NET ASSETS 388,787 17,859,299 2,595,880 2,595,880 - 20,455,179	EXPENSES					
Compliance 1,783,478 - (127,714) 1,655,764 Professional development 6,081,069 - - 6,081,069 Access to justice 489,857 - - 489,857 Client Protection Fund - 501,201 - 501,201 Total program services 14,558,550 501,201 (127,714) 14,932,037 Management and general 2,377,101 - (11,430) 2,365,671 TOTAL EXPENSES 16,935,651 501,201 (139,144) 17,297,708 CHANGE IN NET ASSETS BEFORE INVESTMENT ACTIVITY 1,635,374 (42,910) - 1,592,464 Interest and dividends 165,778 47,154 - 212,932 Realized and unrealized losses, net of investment expenses (1,412,365) (348,430) - (1,760,795) CHANGE IN NET ASSETS 388,787 (344,186) - 44,601 NET ASSETS, BEGINNING OF YEAR 17,859,299 2,595,880 - 20,455,179	Program Services:					
Professional development Access to justice 6,081,069 489,857 489,857 Client Protection Fund 501,201 501,201 501,201 501,201 501,201 501,201 1,201 1,201 501,201 501,201			-, - , -	-	-	-,,
Access to justice 489,857 - - 489,857 Client Protection Fund - 501,201 - 501,201 Total program services 14,558,550 501,201 (127,714) 14,932,037 Management and general 2,377,101 - (11,430) 2,365,671 TOTAL EXPENSES 16,935,651 501,201 (139,144) 17,297,708 CHANGE IN NET ASSETS BEFORE INVESTMENT ACTIVITY 1,635,374 (42,910) - 1,592,464 Interest and dividends Realized and unrealized losses, net of investment expenses 165,778 47,154 - 212,932 CHANGE IN NET ASSETS 388,787 (344,186) - 44,601 NET ASSETS, BEGINNING OF YEAR 17,859,299 2,595,880 - 20,455,179				-	(127,714)	
Client Protection Fund - 501,201 - 501,201 Total program services 14,558,550 501,201 (127,714) 14,932,037 Management and general 2,377,101 - (11,430) 2,365,671 TOTAL EXPENSES 16,935,651 501,201 (139,144) 17,297,708 CHANGE IN NET ASSETS BEFORE INVESTMENT ACTIVITY 1,635,374 (42,910) - 1,592,464 Interest and dividends Realized and unrealized losses, net of investment expenses 165,778 47,154 - 212,932 CHANGE IN NET ASSETS (1,412,365) (348,430) - (1,760,795) CHANGE IN NET ASSETS 388,787 (344,186) - 44,601 NET ASSETS, BEGINNING OF YEAR 17,859,299 2,595,880 - 20,455,179				-	-	
Total program services 14,558,550 501,201 (127,714) 14,932,037 Management and general 2,377,101 - (11,430) 2,365,671 TOTAL EXPENSES 16,935,651 501,201 (139,144) 17,297,708 CHANGE IN NET ASSETS BEFORE INVESTMENT ACTIVITY 1,635,374 (42,910) - 1,592,464 Interest and dividends Realized and unrealized losses, net of investment expenses (1,412,365) (348,430) - (1,760,795) CHANGE IN NET ASSETS 388,787 (344,186) - 44,601 NET ASSETS, BEGINNING OF YEAR 17,859,299 2,595,880 - 20,455,179				501 201	-	
Management and general TOTAL EXPENSES 2,377,101 - (11,430) 2,365,671 CHANGE IN NET ASSETS BEFORE INVESTMENT ACTIVITY 1,635,374 (42,910) - 1,592,464 Interest and dividends Realized and unrealized losses, net of investment expenses 165,778 47,154 - 212,932 CHANGE IN NET ASSETS (1,412,365) (348,430) - (1,760,795) CHANGE IN NET ASSETS 388,787 (344,186) - 44,601 NET ASSETS, BEGINNING OF YEAR 17,859,299 2,595,880 - 20,455,179		_				
TOTAL EXPENSES 16,935,651 501,201 (139,144) 17,297,708 CHANGE IN NET ASSETS BEFORE INVESTMENT ACTIVITY 1,635,374 (42,910) - 1,592,464 Interest and dividends Realized and unrealized losses, net of investment expenses (1,412,365) (348,430) - (1,760,795) CHANGE IN NET ASSETS 388,787 (344,186) - 44,601 NET ASSETS, BEGINNING OF YEAR	1 0	_				
CHANGE IN NET ASSETS BEFORE INVESTMENT ACTIVITY 1,635,374 (42,910) - 1,592,464 Interest and dividends Realized and unrealized losses, net of investment expenses 165,778 (1,412,365) 47,154 (348,430) - 212,932 (1,760,795) CHANGE IN NET ASSETS 388,787 (344,186) - 44,601 NET ASSETS, BEGINNING OF YEAR 17,859,299 2,595,880 - 20,455,179		_		 .		
Interest and dividends 165,778 47,154 - 212,932 Realized and unrealized losses, net of investment expenses (1,412,365) (348,430) - (1,760,795) CHANGE IN NET ASSETS 388,787 (344,186) - 44,601 NET ASSETS, BEGINNING OF YEAR 17,859,299 2,595,880 - 20,455,179	TOTAL EXPENSES	_	16,935,651	501,201	(139,144)	17,297,708
Interest and dividends 165,778 47,154 - 212,932 Realized and unrealized losses, net of investment expenses (1,412,365) (348,430) - (1,760,795) CHANGE IN NET ASSETS 388,787 (344,186) - 44,601 NET ASSETS, BEGINNING OF YEAR 17,859,299 2,595,880 - 20,455,179	CHANCE IN NET ACCETS REFORE INVESTMENT ACTIVITY		1,635,374	(42,910)	-	1,592,464
Realized and unrealized losses, net of investment expenses (1,412,365) (348,430) - (1,760,795) CHANGE IN NET ASSETS 388,787 (344,186) - 44,601 NET ASSETS, BEGINNING OF YEAR 17,859,299 2,595,880 - 20,455,179	CHAINGE IN NET ASSETS DEFORE INVESTMENT ACTIVITY			, ,		
Realized and unrealized losses, net of investment expenses (1,412,365) (348,430) - (1,760,795) CHANGE IN NET ASSETS 388,787 (344,186) - 44,601 NET ASSETS, BEGINNING OF YEAR 17,859,299 2,595,880 - 20,455,179			40			
CHANGE IN NET ASSETS 388,787 (344,186) - 44,601 NET ASSETS, BEGINNING OF YEAR 17,859,299 2,595,880 - 20,455,179					-	
NET ASSETS, BEGINNING OF YEAR 17,859,299 2,595,880 - 20,455,179	Realized and unrealized losses, net of investment expenses	_	(1,412,365)	(348,430)		(1,760,795)
NET ASSETS, BEGINNING OF YEAR 17,859,299 2,595,880 - 20,455,179	CHANGE IN NET ASSETS		388,787	(344,186)	-	44,601
NET ASSETS, BEGINNING OF YEAR	CHANGE IN INET ASSETS			,		
	NET ASSETS, BEGINNING OF YEAR	_	17,859,299	2,595,880		20,455,179
NET ASSETS, END OF YEAR <u>\$ 18,248,086</u> <u>\$ 2,251,694</u> <u>\$ - \$ 20,499,780</u>					_	
	NET ASSETS, END OF YEAR	<u>\$</u>	18,248,086	\$ 2,251,694	\$ -	\$ 20,499,780